400 North Fourth Street Bismarck, ND 58501 701-222-7900

February 28, 2023

Mr. Will Rosquist Utility Division Montana Public Service Commission 1701 Prospect Avenue Helena, MT 59620

RE: Docket No. 2023.01.002

Annual Electric Reliability Report – 2022

ARM 38.5.8619

Dear Mr. Rosquist:

Montana-Dakota Utilities Co. (Montana-Dakota) herewith electronically submits its Annual Report of Montana Electric Reliability Indices pursuant to ARM 38.5.8619.

The Reliability Indices provided in this report include the System Average Interruption Frequency Index (SAIFI), the System Average Interruption Duration Index (SAIDI) and the Customer Average Interruption Duration Index (CAIDI) for the state of Montana and by major district served by Montana-Dakota in Montana for calendar year 2022. Historical data for calendar years 2021 and 2020 is also included. All indices in this report include outage data for both the distribution system and the transmission system and the SAIDI and CAIDI indices are reported in minutes.

A categorization of the causes associated with service interruptions in 2020 through 2022 is provided in Attachment A, page 1 with a graphical presentation of the SAIFI, SAIDI and CAIDI indices for 2020-2022 shown on Attachment A, pages 2 and 3. Please refer to Attachment B, page 1 for the index data. Overall, the total number of outages decreased in 2022 by 12 percent compared to the previous year.

In calendar year 2022, Montana-Dakota did not have an outage on the distribution or transmission system that was classified as a major storm event where more than 10 percent of a major town's circuits were affected.

An explanation of storm related outages not classified as major storm events is provided in Attachment B, page 2.

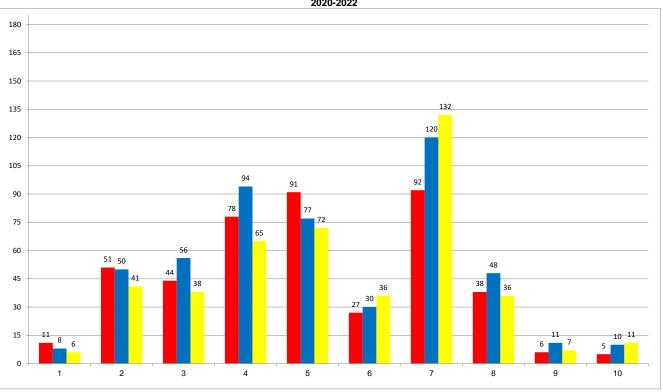
Please contact me with any questions regarding this report.

Sincerely,

/S/ Travis R. Jacobson

Travis R. Jacobson Director of Regulatory Affairs

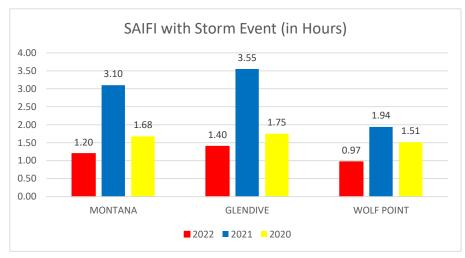
### MONTANA-DAKOTA UTILITIES CO. ELECTRIC UTILITY MONTANA OUTAGES BY CAUSE 2020-2022

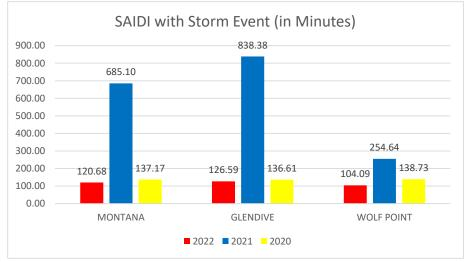


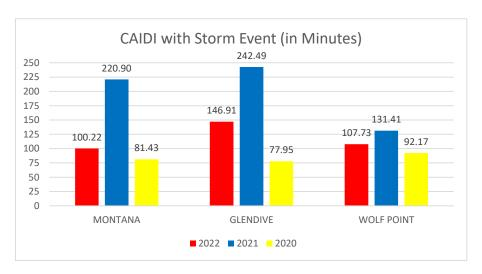
### **Distribution and Transmission Outages:**

		2022	2021	2020
1)	Customer	11	8	6
2)	Equipment	51	50	41
3)	Other	44	56	38
4)	Planned	78	94	65
5)	Storms	91	77	72
6)	Trees/Vegetation	27	30	36
7)	Unknown	92	120	132
8)	Wildlife	38	48	36
9)	Vehicle Collison	6	11	7
10)	Improper Construction/Dig In	5	10	11
		443	504	444

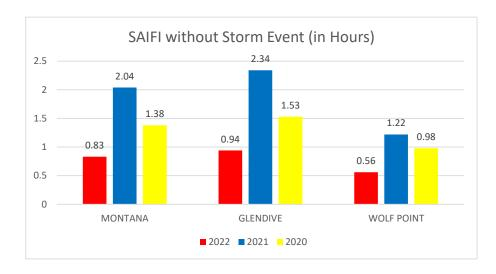
# MONTANA-DAKOTA UTILIITES CO. RELIABILITY INDEX WITH IDENTIFIED STORM EVENT(S) ELECTRIC UTILITY - MONTANA 2020-2022

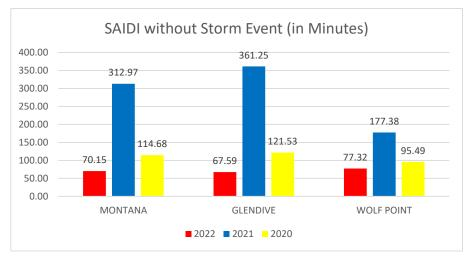


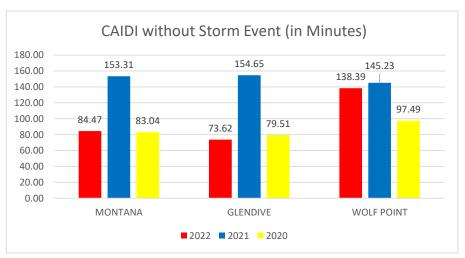




# MONTANA-DAKOTA UTILIITES CO. RELIABILITY INDEX WITHOUT IDENTIFIED STORM EVENT(S) ELECTRIC UTILITY - MONTANA 2020-2022







## MONTANA-DAKOTA UTILITIES CO. ANNUAL ELECTRIC RELIABILITY REPORT-MONTANA CALENDAR YEAR 2022 MONTANA RULE 38.5.8619

**Glendive District** 

Montana

2022	2021	2020	20	22	2021	2020		2022	2021	2020
1.20	3.10	1.68	1.	40	3.55	1.75	•	0.97	1.94	1.51
120.68	685.10	137.17	126.	59 83	38.38	136.61		104.09	254.64	138.73
100.22	220.90	81.43	146.	91 24	42.49	77.95		107.73	131.41	92.17
Montana				Glendive District				Wolf Point District		
2022	2021	2020	20	22	2021	2020	•	2022	2021	2020
0.83	2.04	1.38	0.	94	2.34	1.53	•	0.56	1.22	0.98
70.15	312.97	114.68	67.	59 36	1.25	121.53		77.32	177.38	95.49
84.47	153.31	83.04	73.	32 15	4.65	79.51		138.39	145.23	97.49
	1.20 120.68 100.22 2022 0.83 70.15	1.20 3.10 120.68 685.10 100.22 220.90  Montana 2022 2021 0.83 2.04 70.15 312.97	1.20 3.10 1.68 120.68 685.10 137.17 100.22 220.90 81.43  Montana  2022 2021 2020  0.83 2.04 1.38 70.15 312.97 114.68	1.20 3.10 1.68 1.4 120.68 685.10 137.17 126.5 100.22 220.90 81.43 146.5    Montana	1.20       3.10       1.68       1.40         120.68       685.10       137.17       126.59       83         100.22       220.90       81.43       146.91       24         Montana       Glendive         2022       2021       2020       2022         0.83       2.04       1.38       0.94         70.15       312.97       114.68       67.59       36	1.20         3.10         1.68         1.40         3.55           120.68         685.10         137.17         126.59         838.38           100.22         220.90         81.43         146.91         242.49           Montana         Glendive Distriction           2022         2021         2020         2022         2021           0.83         2.04         1.38         0.94         2.34           70.15         312.97         114.68         67.59         361.25	1.20         3.10         1.68         1.40         3.55         1.75           120.68         685.10         137.17         126.59         838.38         136.61           100.22         220.90         81.43         146.91         242.49         77.95           Montana         Glendive District           2022         2021         2020         2022         2021         2020           0.83         2.04         1.38         0.94         2.34         1.53           70.15         312.97         114.68         67.59         361.25         121.53	1.20     3.10     1.68     1.40     3.55     1.75       120.68     685.10     137.17     126.59     838.38     136.61       100.22     220.90     81.43     146.91     242.49     77.95       Montana     Glendive District       2022     2021     2020     2022     2021     2020       0.83     2.04     1.38     0.94     2.34     1.53       70.15     312.97     114.68     67.59     361.25     121.53	1.20         3.10         1.68         1.40         3.55         1.75         0.97           120.68         685.10         137.17         126.59         838.38         136.61         104.09           100.22         220.90         81.43         146.91         242.49         77.95         107.73           Montana         Glendive District         Wolf           2022         2021         2020         2022         2021         2020         2022           0.83         2.04         1.38         0.94         2.34         1.53         0.56           70.15         312.97         114.68         67.59         361.25         121.53         77.32	1.20         3.10         1.68         1.40         3.55         1.75         0.97         1.94           120.68         685.10         137.17         126.59         838.38         136.61         104.09         254.64           100.22         220.90         81.43         146.91         242.49         77.95         107.73         131.41           Montana         Glendive District         Wolf Point District           2022         2021         2020         2022         2021         2020         2022         2021           0.83         2.04         1.38         0.94         2.34         1.53         0.56         1.22           70.15         312.97         114.68         67.59         361.25         121.53         77.32         177.38

2022 had no Major Storm Events

**Wolf Point District** 

### Montana-Dakota Utilities Co. Electric Utility – Montana Outage Data Information 2022

The following storm outages, while not classified as a major storm event by definition, did affect reliability indices in calendar year 2022.

Specific storm related outages on the transmission system not classified as a major storm event affecting distribution substations included:

### Storm Related Weather and Wind – Glendive District

- 04/23/2022 Cedar Creek, Gas City, Glendive, Herigstad Ranch, Phillip, Shell Severson, West Glendive & Wibaux
- 04/26/2022 Pine 2
- 05/23/2022 Hathaway & Rosebud
- 07/03/2022 Cabin Creek 1 & 2, Hiland Crude, Plevna-Ismay, Sandstone Term & Sandstone 2
- 07/10/2022 Cabin Creek 3, Pine 1 & 2 & Smith Ranch
- 09/22/2022 Fairview

### Storm Related Weather and Wind – Wolf Point District

- 04/24/2022 Antelope, Brockton, Froid, Homestead, Medicine Lake, Reserve & Sprole
- 07/09/2022 Poplar Oil Field
- 07/18/2022 Poplar Oil Field
- 09/22/2022 Bainville & Culbertson